# Housing guide

All you need for housing search with *peace of mind!* 







## Summary

	Studapart		02-05
		All you need to know on Studapart	
	2.	The tenant journey	
	3.	Join our exclusive webinars	
2	All r	enters on one platform	06-11
		Student Residences	
	2.	Private Landlords	
	3.	Real Estate Agencies	
3	The	key steps of your housing search	12-20
		Build a rental file that makes all the difference!	
	2.	Start your housing search	
	3.	Make your reservation	
	4.	Settle into your New Home	
	5.	Prepare for Your Departure	
4	A D	edicated Team	20-22



## 1. Studapart

 $\mathbf{O}$ 

## 1. All you need to know on Studapart

From your rental application to the viewing and booking of your accommodation, **everything can be done online**! Book your accommodation on your platform and benefit from **support** at every step of the rental process.

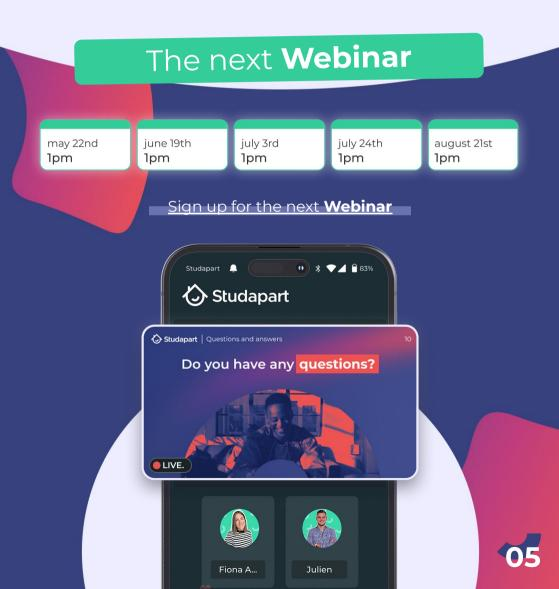


## 2. The tenant journey



## **3. Join our Exclusive Webinars**

To guide you throughout your search and move-in process, we've planned free **webinars** for you to answer questions. These sessions are ideal for getting expert advice. Check the dates and sign up using the link :



# 2. All renters on one platform

凎

## **1. Student Residences**

Individual studios or shared apartments with fellow students, you'll surely find your **perfect match.** Bonus: **amenities** and services like **laundry**, **cafeteria**, **Wi-Fi**, **gym**...For each student residence, take advantage of **exclusive promotions** and secured spots for both **French** and **international students**.


#### Тір

We can **pre-book** spots for you in advance! Contact our **support team** as early as **May** to secure your place and move in seamlessly in August / **September**.





## Paris Campus



#### Click here for more offers.



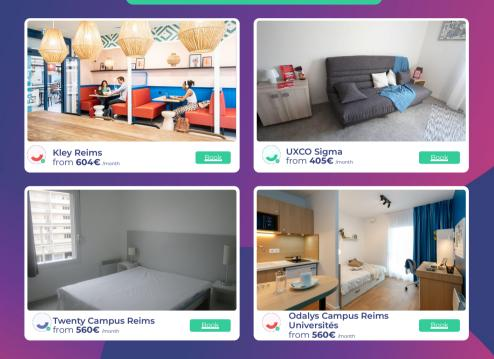
### Rouen Campus



#### Click here for more offers.



## Reims Campus



#### Click here for more offers.



## 2. Private landlords

**Studios**, **room in flatsharing**, or **rooms in a host's home**... thousands of landlords offer housing options across **France**. All listings are **verified by Studapart**.

#### Good to know

The average rent budget for one person in **your city** is **900€** for Paris, **446€** for Rouen and **504€** for Reims. (excluding CAF housing aid). You can check your **eligibility for housing assistance** (APL/ALS) by running a simulation <u>here</u>.

### 3. Real estate agencies

Thanks to our real estate agency partners, we can offer you a **wider range of additional accommodation options,** including coliving options. This allows you to expand your choices and find even better options **that meet your needs.** 

Don't hesitate to explore these new listings to **maximize** your chances of finding the **ideal accommodation!** 



**3.** They key steps of your housing search

0

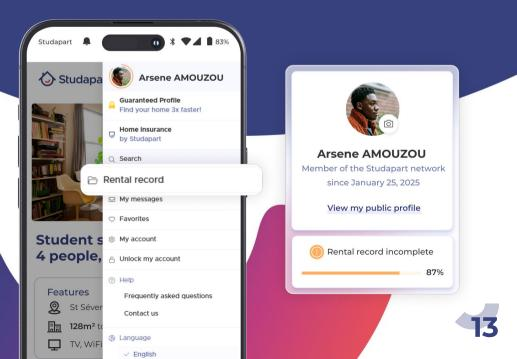
## **1. Build a rental file that makes all the difference!**

Having a **complete rental file** is essential to **maximize your chances** of obtaining the **home of your dreams!** On Studapart, you create a single file for all your applications.

Click on the "My documents" tab and download the following documents:



A complete, well-structured application shows the landlord that you are a **serious**, **reliable tenant, ready to commit.** By presenting a solid application with all the necessary documents, you **gain credibility** and **make it easier for the landlord to make a decision.** 



#### Want to stand out? Subscribe to the Guaranteed Profile!



#### What is a guarantor?

A guarantor can be someone close to you (a parent, a friend) or an organization like **Studapart**. They vouch that you are **reliable and financially stable**, able to pay the rent.



Studapar			
Guaranteed Profile	Fill in your information and activate your Guaranteed Profile:		
Home Insurance	Last name First name		
by Studapart	AMOUZOU Arsene		
Q Search	School or company ⑦ Maximum rent budget ⑦		
🖻 Rental record	University of Paris 750 €		
My messages	Rental duration ⑦ Ideal move-in date		
	8 months 🗸 February 19th		
tudent s 🕸 My account			
people, 🖰 Unlock my account	Activate the Guaranteed Profile		
⑦ Help			
Features Frequently asked questions			
St Séver Contact us			
Language			
TV, WiFi,			
Français			
Welcome to c located in the in the heart o			

## 2. Start your housing search

#### **1. Registration**

Once registered on the platform, you can use the search filters to narrow down your options and find the perfect accommodation! Whether it's an apartment, a shared room, or a furnished studio, you can adjust your criteria based on your budget, location, type of property, and desired amenities.



#### 2. Contact us

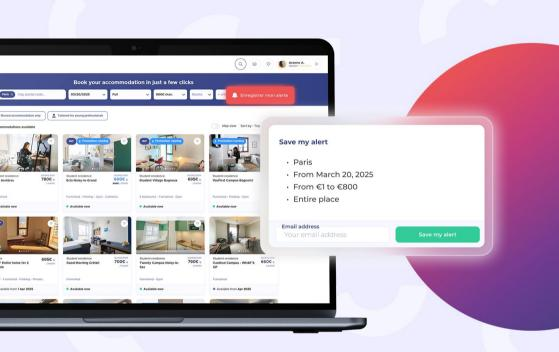
If you have any questions or issues, feel free to contact our **support team**, available 6 days a week and fluent in both **French** and **English**. You can reach them via **WhatsApp**, **email**, or **chat**, and they will be happy to assist you.





#### 3. Anticipate

It's important to plan your search by signing up for alerts to receive offers that match your criteria. A property you like ? **Apply quickly**! To maximize your chances, make sure **your application is complete** and **your profile is well-presented**. Also, consider being **flexible** with your move-in date or joining **a waiting list** to have more options.



#### Note

Keep in mind that, on average, you need to contact about 7 landlords to have a chance at securing a property. The more landlords you reach out to, **the higher your chances of success!** 

## 3. Make your reservation

Send a booking request to the landlord and receive a proposal. Book online by paying your first month's rent and the platform fees, which range from  $\in$ 179 to  $\in$ 489 depending on the city and accomodation type. These fees cover the support, listing verification, and assistance in case of problems.

The online reservation on the Studapart platform is mandatory. It secures the transaction, positioning Studapart as a trusted third party ready to intervene if necessary, and includes guarantees related to the reservation.



#### Payment in 3 installments at no extra charge

With the payment in 3 installments, you can split your payment **into three equal installments.** 

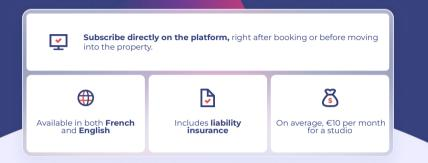




#### Home insurance

Also known as **multi-risk home insurance (MRH)**, it is mandatory and must be active on the day the tenant moves in.

Since 2021, Studapart offers its own home insurance to tenants who have booked through our platform.




#### Cancellation insurance

At Studapart, we know that plans can change. A visa refusal, a medical or family emergency? No need to panic! Cancellation Insurance by Studapart is there to cover you and guarantee a simple refund.

#### Why choose Cancellation Insurance?

If you have to cancel for a reason covered by the insurance (visa refusal, medical emergency...), we'll refund your 1st month's rent and booking fees.



## 4. Start your move-in off right

We share below the different steps after you make your reservation:

#### 1. Signing the lease

You can sign it remotely at the time of booking, prior to your move-in with a scan, or in person on the day of the move-in inspection. You and your landlord will decide when to sign it: for example, if you need proof of address to obtain a visa, you can, of course, sign it remotely once your reservation is confirmed. The lease (or rental agreement) is a written document that lists all the necessary information for a smooth rental process. There are different types of leases. For instance, the contract is not the same depending on whether the property is rented furnished or unfurnished.

#### 2. Move-in inspection

The move-in inspection is a crucial step to avoid any misunderstandings when you move out. It's important to take photos of each room and carefully read the document to ensure everything is in order. This will serve as a reference in case of any alleged damage during the move-out inspection. If anything seems incorrect, don't hesitate to point it out. A detailed inspection report will help you get your full security deposit back at the end of your stay.

#### 3. Signing up for utilities (electricity, internet, etc.)

When you move in, it's important to subscribe to new services such as electricity, gas, water, and internet. Before moving into your new place, get in touch with our partner, Papernest, and benefit from free installation assistance and great deals. Save up to  $\leq$ 480 on installation fees. As a bonus, you'll also get discount vouchers at many stores to help you set up your new home!

#### 4. Arriving at your property

You have 24 hours from the move-in date specified on the platform to contact our support team in case of any issues in the property. If necessary and according to our terms and conditions, we may activate our protection against unexpected events to help you find an alternative solution.

## 5. Prepare your departure

If you wish to leave your accommodation, you must send a notice of departure to the landlord by registered mail with acknowledgment of receipt. According to the law, you will have either 1 or 3 months after receiving this letter, depending on the city, to vacate the property.

Once your notice is sent and the departure period has passed, you can arrange a date for the move-out inspection. This will allow the condition of the property to be checked and any potential damages to be noted. Your security deposit will be returned within a maximum of one month if no damages are found. In case of damages, this period may be extended to 2 months to allow the landlord to make the necessary repairs and adjust the amount of the refund.





## 4. A dedicated team

As a student from **NEOMA Business School**, you can benefit from personalized **support in all your steps.** 

